

PRODUCT INFORMATION

NRG1 **Target**

Synonyms ARIA;GGF;GGF2;HGL;HRG;HRG1;HRGA;MST131;MSTP131;NDF;NRG1-IT2;SMDF

Description Recombinant human NRG1 Protein with C-terminal Human Fc tag

Delivery In Stock **Uniprot ID** Q02297 **Expression Host HEK293**

C-Human Fc Tag

Molecular Characterization NRG1 (Ser20-Arg242) hFc(Glu99-Ala330)

Molecular Weight

Purity

The protein has a predicted molecular mass of 50.3 kDa after removal of the signal peptide. The apparent molecular mass of NRG1-hFc is approximately 55-70 kDa due to glycosylation.

The purity of the protein is greater than 95% as determined by SDS-PAGE and Coomassie blue staining.

Lyophilized from sterile PBS, pH 7.4. Normally 5 % - 8% trehalose is added as protectants before lyophilization. Please see Certificate of Analysis for specific instructions of reconstitution.

Store at -20°C to -80°C for 12 months in lyophilized form. After reconstitution, if not intended for use within a month, aliquot and store at -80°C (Avoid repeated freezing and thawing). Lyophilized proteins are shipped at ambient temperature.

The protein encoded by this gene is a membrane glycoprotein that mediates. Formulation & Reconstitution

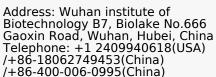
Storage & Shipping

temperature.
The protein encoded by this gene is a membrane glycoprotein that mediates cell-cell signaling and plays a critical role in the growth and development of multiple organ systems. An extraordinary variety of different isoforms are produced from this gene through alternative promoter usage and splicing. These isoforms are expressed in a tissue-specific manner and differ significantly in their structure, and are classified as types I, II, III, IV, V and VI. Dysregulation of this gene has been linked to diseases such as cancer, schizophrenia, and bipolar disorder (BPD).

Email: info@dimabio.com Website: www.dimabio.com

Usage Research use only Conjugate Unconjugated

Background










Figure 1. Human NRG1 Protein, hFc Tag on SDS-PAGE under reducing condition.

Human NRG1, hFc tagged protein ELISA

0.5 μg of Human Her3, His tagged protein per well

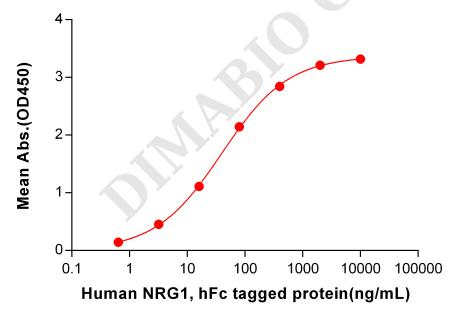


Figure 2. ELISA plate pre-coated by 2 μ g/ml (100 μ l/well) Human HER3, His tagged protein PME100088 can bind Human NRG1, hFc tagged protein (PME101093) in a linear range of 3.2-400 ng/ml.

Email: info@dimabio.com Website: www.dimabio.com

