Cat. No. FLP120128A



PRODUCT INFORMATION

N-MBP Tag, C-Flag&Strep Tag Tag

TRPV1 **Target Synonyms** VR1

Human MBP-TRPV1-Strep full length protein-**Description**

synthetic nanodisc

Delivery In Stock **Uniprot ID** Q8NER1 **Expression Host HEK293**

Storage & Shipping

Druggable Genome, Ion Channels: Transient **Protein Families**

receptor potential, Transmembrane

Protein Pathways Neuroactive ligand-receptor interaction

The human full length MBP-TRPV1-Strep protein **Molecular Weight**

has a MW of 135.0 kDa

Lyophilized from nanodisc solubilization buffer (20 mM Tris-HCl, 150 mM NaCl, pH 8.0). Normally 5% – 8% trehalose is added as protectants before Formulation & Reconstitution lyophilization. Please see Certificate of Analysis

Store at -20°C to -80°C for 12 months in lyophilized form. After reconstitution, if not intended for use within a month, aliquot and store at -80°C (Avoid repeated freezing and thawing).

Lyophilized proteins are shipped at ambient

temperature.

Capsaicin, the main pungent ingredient in hot chili peppers, elicits a sensation of burning pain by selectively activating sensory neurons that convey information about noxious stimuli to the central nervous system. The protein is a receptor for capsaicin and is a non-selective cation

channel that is structurally related to members of **Background**

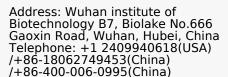
the TRP family of ion channels. This receptor is also activated by increases in temperature in the noxious range, suggesting that it functions as a transducer of painful thermal stimuli in vivo. Four transcript variants encoding the same protein, but with different 5' UTR sequence, have been

described for this gene.

Usage Research use only

Unconjugated Conjugate









ELISA assay to evaluate MBP-TRPV1-Strep-Nanodisc 0.2µg Human MBP-TRPV1-Strep-Nanodisc per well

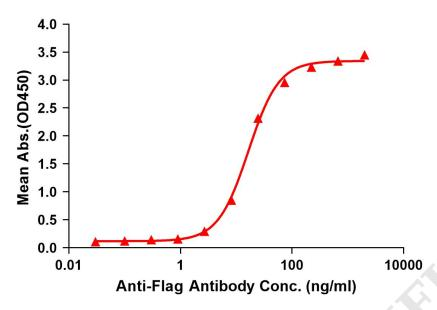


Figure 1. Elisa plates were pre-coated with N-MBP Tag, C-Flag&Strep Tag MBP-TRPV1-Strep-Nanodisc (0.2µg/per well). Serial diluted anti-Flag monoclonal antibody solutions were added, washed, and incubated with secondary antibody before Elisa reading. From above data, the EC50 for anti-Flag monoclonal antibody binding with MBP-TRPV1-Strep-Nanodisc is 16.57ng/ml.

Email: info@dimabio.com Website: www.dimabio.com




Figure 2. Human MBP-TRPV1-Strep-Nanodisc with N-MBP Tag, C-Flag&Strep Tag on SDS-PAGE

