


PRODUCT INFORMATION

| Tag | C-Flag Tag |
|---------------------------------|---|
| Target | GPRC5D |
| Synonyms | N/A |
| Description | Human GPRC5D full length protein-PeptiNanodisc |
| Delivery | In Stock |
| Uniprot ID | Q9NZD1 |
| Expression Host | HEK293 |
| Protein Families | Druggable Genome, GPCR, Transmembrane |
| Protein Pathways | N/A |
| Molecular Weight | The human full length GPRC5D protein has a MW of 38.8 kDa |
| Formulation & Reconstitution | Lyophilized from nanodisc solubilization buffer (20 mM Tris-HCl, 150 mM NaCl, pH 8.0). Normally 5% – 8% trehalose is added as protectants before lyophilization. Please see Certificate of Analysis for |
| Storage & Shipping | Store at -20°C to -80°C for 12 months in lyophilized form. After reconstitution, if not intended for use within a month, aliquot and store at -80°C (Avoid repeated freezing and thawing). Lyophilized proteins are shipped at ambient temperature. |
| Background | The protein is a member of the G protein-coupled receptor family. Recent studies demonstrate that GPRC5D is expressed on malignant bone marrow plasma cells, whereas normal tissue expression is limited to the hair follicle. It may represent a potential target for effector-cell-mediated therapy to treat plasma-cell disorders like MM. |
| Usage | Research use only |
| Conjugate | Unconjugated |
| | |







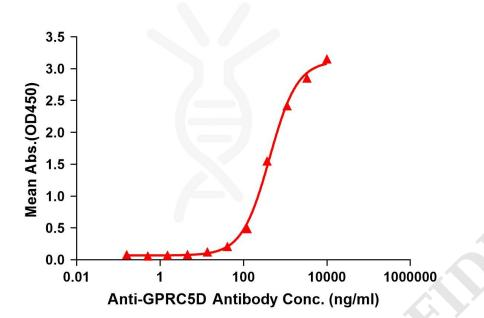


Figure 1. Elisa plates were pre-coated with Flag Tag GPRC5D-PeptiNanodisc (0.2µg/per well). Serial diluted anti-GPRC5D monoclonal antibody (DME100091) solutions were added, washed, and incubated with secondary antibody before Elisa reading. From above data, the EC50 for anti-GPRC5D monoclonal antibody binding with GPRC5D-PeptiNanodisc is 423.1ng/ml.

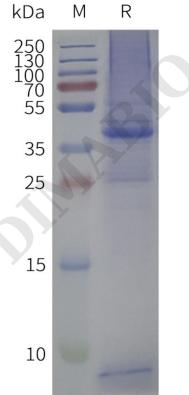


Figure 2. Human GPRC5D-PeptiNanodisc, Flag Tag on SDS-PAGE

Email: info@dimabio.com Website: www.dimabio.com

