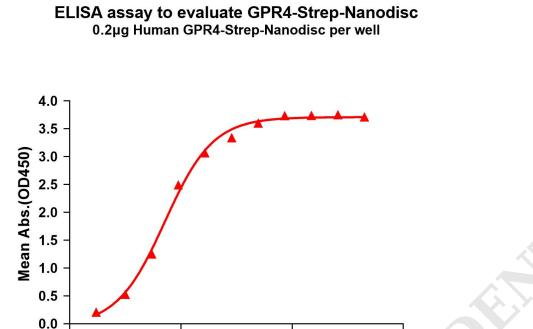


PRODUCT INFORMATION

Tag	C-Flag&Strep Tag
Target	GPR4
Synonyms	GPR6C.I
Description	Human GPR4-Strep full length protein-synthetic nanodisc
Delivery	In Stock
Uniprot ID	P46093
Expression Host	HEK293
Protein Families	Druggable Genome, GPCR, Transmembrane
Protein Pathways	N/A
Molecular Weight	The human full length GPR4-Strep protein has a Market MW of 41.0 kDa
Formulation & Reconstitution	Lyophilized from nanodisc solubilization buffer (20 mM Tris-HCl, 150 mM NaCl, pH 8.0). Normally 5% – 8% trehalose is added as protectants before lyophilization. Please see Certificate of Analysis for
Storage & Shipping	Store at -20°C to -80°C for 12 months in lyophilized form. After reconstitution, if not intended for use within a month, aliquot and store at -80°C (Avoid repeated freezing and thawing). Lyophilized proteins are shipped at ambient temperature.
Background	Proton-sensing receptor coupled to several G- proteins, including G(s), G(13) and G(q)/G(11) proteins, leading to cAMP production.
Usage	Research use only
Conjugate	Unconjugated







Anti-Flag Antibody Conc. (ng/ml)

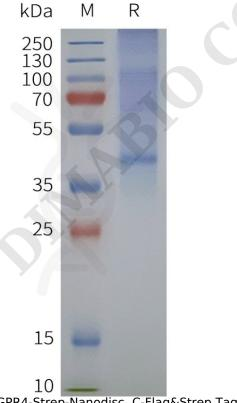
100

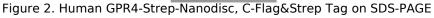
1

0.01

Figure 1. Elisa plates were pre-coated with C-Flag&Strep Tag GPR4-Strep-Nanodisc (0.2µg/per well). Serial diluted anti-Flag monoclonal antibody solutions were added, washed, and incubated with secondary antibody before Elisa reading. From above data, the EC50 for anti-Flag monoclonal antibody binding with GPR4-Strep-nanodisc is 0.518ng/ml.

10000





Email: info@dimabio.com Website: www.dimabio.com

