

## **PRODUCT INFORMATION**

Tag	C-Flag&Strep Tag
Target	GPR161
Synonyms	RE2
Description	Human GPR161-Strep full length protein-synthetic nanodisc
Delivery	In Stock
Uniprot ID	Q8N6U8
<b>Expression Host</b>	HEK293
<b>Protein Families</b>	Druggable Genome, GPCR, Transmembrane
Protein Pathways	N/A
Molecular Weight	The human full length GPR161-Strep protein has a MW of 58.6 kDa
Formulation & Reconstitution	Lyophilized from nanodisc solubilization buffer (20 mM Tris-HCl, 150 mM NaCl, pH 8.0). Normally 5% – 8% trehalose is added as protectants before lyophilization. Please see Certificate of Analysis for
Storage & Shipping	Store at -20°C to -80°C for 12 months in lyophilized form. After reconstitution, if not intended for use within a month, aliquot and store at -80°C (Avoid repeated freezing and thawing). Lyophilized proteins are shipped at ambient temperature.
Background	The protein is an orphan G protein-coupled receptor whose ligand is unknown. This gene is overexpressed in triple-negative breast cancer, and disruption of this gene slows the proliferation of basal breast cancer cells. Therefore, this gene is a potential drug target for triple-negative breast cancer.
Usage	Research use only
Conjugate	Unconjugated







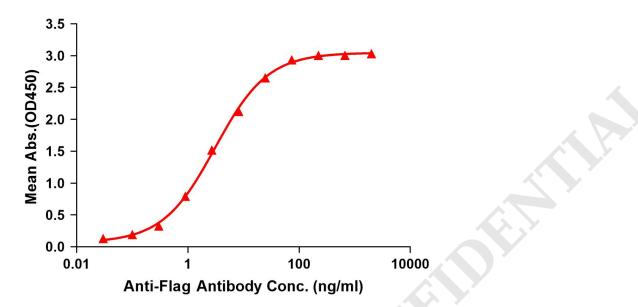

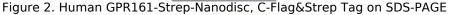


Figure 1. Elisa plates were pre-coated with C-Flag&Strep Tag GPR161-Strep-Nanodisc (0.2µg/per well). Serial diluted anti-Flag monoclonal antibody solutions were added, washed, and incubated with secondary antibody before Elisa reading. From above data, the EC50 for anti-Flag monoclonal antibody binding with GPR161-Strep-nanodisc is 3.103ng/ml.





Email: info@dimabio.com Website: www.dimabio.com

