

PRODUCT INFORMATION

Target CD46

CD46;AHUS2;MCP;MIC10;TLX;TRA2.10 **Synonyms** Recombinant human CD46 Protein with C-Description

terminal 6×His tag

Delivery In Stock **Uniprot ID** P15529 **Expression Host HEK293** Tag C-6×His Tag

Molecular

Background

CD46(Cys35-Tyr328) 6×His tag Characterization

The protein has a predicted molecular mass of

33.5 kDa after removal of the signal peptide. The apparent molecular mass of CD46-His is **Molecular Weight**

approximately 55-70 kDa due to glycosylation.

The purity of the protein is greater than 95% as determined by SDS-PAGE and Coomassie blue Purity

staining.

Lyophilized from sterile PBS, pH 7.4. Normally 5 % - 8% trehalose is added as protectants before lyophilization. Please see Certificate of Analysis Formulation & Reconstitution

for specific instructions of reconstitution. Store at -20°C to -80°C for 12 months in lyophilized form. After reconstitution, if not

intended for use within a month, aliquot and store Storage & Shipping at -80°C (Avoid repeated freezing and thawing). Lyophilized proteins are shipped at ambient

temperature.

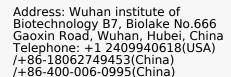
The protein encoded by this gene is a type I membrane protein and is a regulatory part of the complement system. The encoded protein has cofactor activity for inactivation of complement components C3b and C4b by serum factor I, which protects the host cell from damage by complement. In addition, the encoded protein can act as a receptor for the Edmonston strain of

measles virus, human herpesvirus-6, and type IV pili of pathogenic Neisseria. Finally, the protein encoded by this gene may be involved in the fusion of the spermatozoa with the oocyte during fertilization. Mutations at this locus have been associated with susceptibility to hemolytic uremic syndrome. Alternatively spliced transcript variants encoding different isoforms have been

> Email: info@dimabio.com Website: www.dimabio.com

described.

Usage Research use only Conjugate Unconjugated







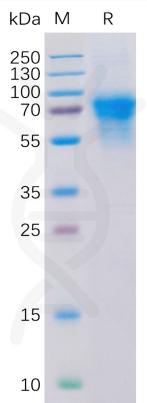


Figure 1. Human CD46 Protein, His Tag on SDS-PAGE under reducing condition.

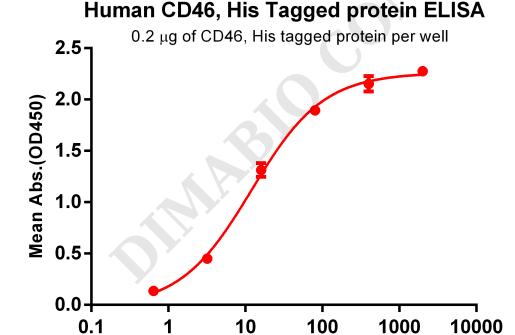


Figure 2. ELISA plate pre-coated by 2 μ g/mL (100 μ L/well) Human CD46 Protein, His Tag (PME100102) can bind Anti-CD46 antibody(DM145), Rabbit mAb in a linear range of 0.64–16 ng/mL.



Human CD46, His Tagged protein (ng/mL)