


## **PRODUCT INFORMATION**

Тад	C-Flag Tag
Target	ADGRD1
Synonyms	GPR133; PGR25
Description	Human ADGRD1 full length protein-synthetic nanodisc
Delivery	In Stock
Uniprot ID	Q6QNK2
<b>Expression Host</b>	HEK293
<b>Protein Families</b>	Druggable Genome, Transmembrane
Protein Pathways	N/A
Molecular Weight	The human full length ADGRD1 protein has a MW of 96.5 kDa
Formulation & Reconstitution	Lyophilized from nanodisc solubilization buffer (20 mM Tris-HCl, 150 mM NaCl, pH 8.0). Normally 5% – 8% trehalose is added as protectants before lyophilization. Please see Certificate of Analysis for specific instructions of reconstitution.
Storage & Shipping	Store at -20°C to -80°C for 12 months in lyophilized form. After reconstitution, if not intended for use within a month, aliquot and store at -80°C (Avoid repeated freezing and thawing). Lyophilized proteins are shipped at ambient temperature.
Background	The adhesion G-protein-coupled receptors (GPCRs), including GPR133, are membrane-bound proteins with long N termini containing multiple domains. GPCRs, or GPRs, contain 7 transmembrane domains and transduce extracellular signals through heterotrimeric G proteins.
Usage	Research use only
Conjugate	Unconjugated







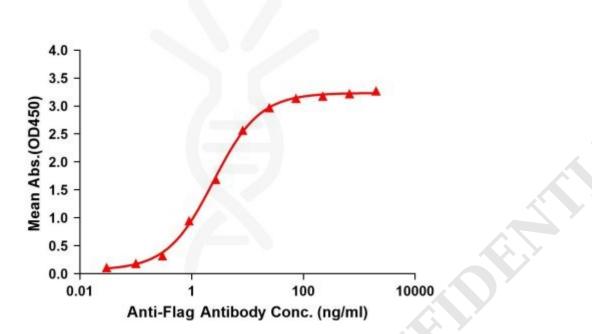


Figure1. Elisa plates were pre-coated with Flag Tag ADGRD1-Nanodisc (0.2µg/per well). Serial diluted anti-Flag monoclonal antibody solutions were added, washed, and incubated with secondary antibody before Elisa reading. From above data, the EC50 for anti-Flag monoclonal antibody binding with ADGRD1-Nanodisc is 2.450ng/ml.

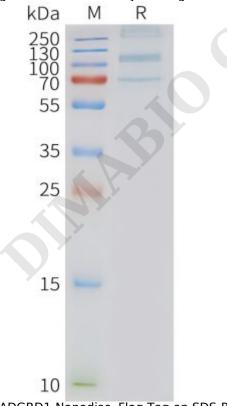


Figure2. Human ADGRD1-Nanodisc, Flag Tag on SDS-PAGE

Email: info@dimabio.com Website: www.dimabio.com

